V1.1a Dec, 2019



TPS-3082GT-M12X-BP1-MV

EN50155 10-port managed PoE Ethernet switch with 8x10/100Base-T(X) P.S.E. and 2x10/100/1000Base-T(X), M12 connector and 1xbypass included, 110VDC power input

Features

- Leading EN50155-compliant Ethernet switch for rolling stock application
- 8 ports P.S.E. fully compliant with IEEE802.3af standard, provide up to 15.4 Watts per port
- World's fastest Redundant Ethernet Ring: O-Ring (recovery time < 10ms over 250 units of connection)</p>
- > **O-Chain** support applications with multiple redundant rings topology
- Support standard IEC 62439-2 MRP*NOTE (Media Redundancy Protocol) function
- STP/RSTP/MSTP supported
- > Support **PTP Client** (Precision Time Protocol) clock synchronization
- Support Modbus TCP protocol
- > IGMP v2/v3 (IGMP snooping support) for filtering multicast traffic
- > SNMP v1/v2c/v3 support for secured network management
- RMON for traffic monitoring
- Support VLAN and LLDP protocol
- DHCP assign each Equipment IP by each Port
- Provided Relay bypass function with two gigabit ports
- Event notification through Syslog, Email, SNMP trap, and Relay Output
- Windows utility (Open-Vision) support centralized management and configurable by Web-based, Telnet, and Console (CLI)
- M12 connectors to guarantee reliable operation against environmental disturbances
- Wall mounting enabled













Introduction

ORing's Transporter[™] series managed Ethernet switches are designed for industrial applications, such as rolling stock, vehicle, and railway applications. The TPS-3082GT-M12X-BP1-MV is a managed PoE Redundant Ring Ethernet switch with 8x10/100Base-T(X) P.S.E. and 2x10/100/1000Base-T(X) ports which is specifically designed for the toughest and fully compliant with EN50155 requirement. With completely support of Ethernet Redundancy protocol, O-Ring (recovery time < 10ms over 250 units of connection), O-Chain and MSTP/RSTP/STP (IEEE 802.1s/w/D) can protect your mission-critical applications from network interruptions or temporary malfunctions with its fast recovery technology.

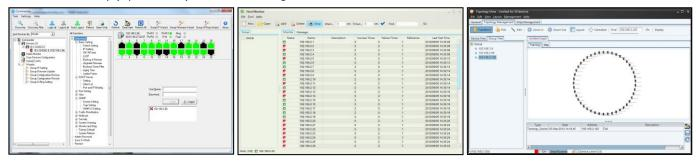
TPS-3082GT-M12X-BP1-MV also supports Power over Ethernet, a system to transmit electrical power, along with data, to remote devices over standard twisted-pair cable in an Ethernet network. Each TPS-3082GT-M12X-BP1-MV switch has 8X10/100Base-T(X) P.S.E. (Power Sourcing Equipment) ports. P.S.E. is a device (switch or hub for instance) that will provide power in a PoE setup. TPS-3082GT-M12X-BP1-MV EN50155 Ethernet switch use M12 connectors to ensure tight,

*NOTE: This function is available by request only.

robust connections, and guarantee reliable operation against environmental disturbances, such as vibration and shock. TPS-3082GT-M12X-BP1-MV can be managed centralized and convenient by a powerful windows utility \sim Open-Vision. In addition, the wide operating temperature range from -40 °C to 75 °C can satisfy most of operating environment. Therefore, the switch is one of the most reliable choices for rolling stock and highly-managed PoE Ethernet application.

Open-Vision

ORing's switches are intelligent switches. Different form other traditional redundant switches, ORing provides a set of Windows utility (Open-Vision) for user to manage and monitor all of industrial Ethernet switches on the industrial network.

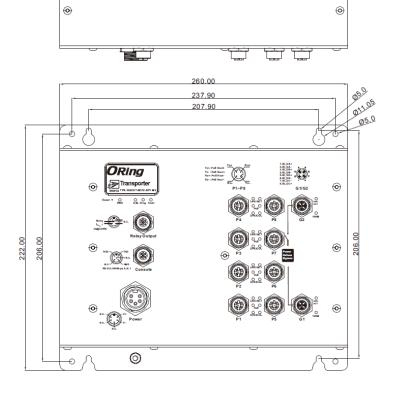


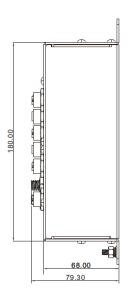
Commander Host Monitor Topology View

Dimension

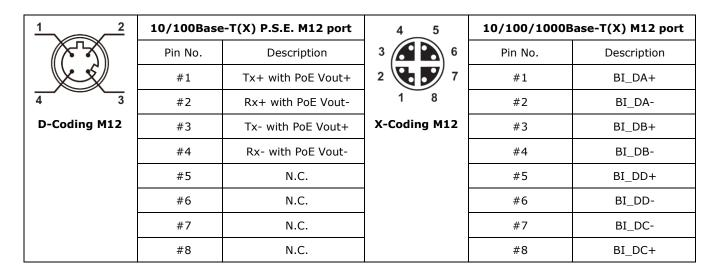
Unit =mm (Tolerance ±0.5mm)

©





Pin Definition



Specifications

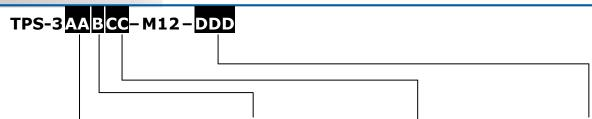
ORing Switch Model	TPS-3082GT-M12X-BP1-MV	
Physical Ports		
10/100Base-T(X) Ports in M12 Auto MDI/MDIX with P.S.E.	8 x M12 connector (4-pin D-coding, female)	
10/100/1000Base-T(X) ports in M12	2 x M12 connectors (8-pin X-coding, female)	
RS-232 Serial Console Port	RS-232 in M12 connector (5-pin A-coding, female). Baud rate setting: 9600bps, 8, N, 1	
Technology		
Ethernet Standards	IEEE 802.3 for 10Base-T IEEE 802.3u for 100Base-TX IEEE 802.3ab for 1000Base-T IEEE 802.3x for Flow control IEEE 802.3ad for LACP (Link Aggregation Control Protocol) IEEE 802.1D for STP (Spanning Tree Protocol) IEEE 802.1p for COS (Class of Service) IEEE 802.1Q for VLAN Tagging IEEE 802.1w for RSTP (Rapid Spanning Tree Protocol) IEEE 802.1s for MSTP (Multiple Spanning Tree Protocol) IEEE 802.1x for Authentication IEEE 802.1AB for LLDP (Link Layer Discovery Protocol) IEEE 802.3af PoE specification (up to 15.4 Watts per port for P.S.E.)	
MAC Table	8192 MAC addresses	
Priority Queues	4	
Processing	Store-and-Forward	
Switch Properties	Switching latency: 7 us Switching bandwidth: 7.2Gbps Max. Number of Available VLANs: 4096 IGMP multicast groups: 1024 Port rate limiting: User Define	
Enable/disable ports, MAC based port security Port based network access control (802.1x) VLAN (802.1Q) to segregate and secure network traffic Supports Q-in-Q VLAN for performance & security to expand the VLAN space Radius centralized password management SNMP v1/v2c/v3 encrypted authentication and access security		

	STP/RSTP/MSTP (IEEE 802.1D/w/s)		
	Redundant Ring (O-Ring) with recovery time less than 10ms over 250 units TOS/Diffserv supported		
Software Features	Quality of Service (802.1p) for real-time traffic		
	VLAN (802.1Q) with VLAN tagging and GVRP supported		
	IGMP Snooping for multicast filtering		
	Port configuration, status, statistics, monitoring, security		
	NTP for synchronizing of clocks over network		
	Support PTP Client (Precision Time Protocol) clock synchronization DHCP Server / Client support		
	Port Trunk support		
	MVR (Multicast VLAN Registration) support		
	Modbus TCP		
	O-Ring		
	O-Chain MRP*NOTE		
Network Redundancy	STP		
	RSTP		
	MSTP		
	Relay output for fault event alarming		
Warning / Monitoring System	Syslog server / client to record and view events		
3, 1 1 3,	Include SMTP for event warning notification via email		
LED Tudiostone	Event selection support		
LED Indicators			
Power Indicator	Green: Power LED x 1		
R.M. Indicator	Green: Indicate system operated in O-Ring Master mode		
O-Ring Indicator	Green: Indicate system operated in O-Ring mode		
Fault Indicator	Amber: Indicate unexpected event occurred		
10/100Base-T(X) M12 P.S.E. Port	Top Green LED for Link/Act indicator		
Indicator	Middle Green LED for PoE enabled indicator		
10/100/1000Base-T(X) M12 Port	Bottom Amber LED for Collision/Duplex indicator		
Indicator	Top Green LED for Link/Act indicator Bottom Amber LED for 100Mbps indicator		
Fault contact	·		
Relay	Relay output to carry capacity of 3A at 24VDC on M12 connector (5-pin A-coding, female)		
Power	(a pinning)		
	70/440 (50 4 407 5) \ \ \ \ \ \ \ \ \ \ \ \ \ \ \ \ \ \		
Redundant Input Power	72/110 (50.4-137.5) VDC. 7/8 inch 5-pin male connector		
Power Consumption (Typ.)	24 watts (PoE output not included)		
Total PoE budget	95 watts		
Overload Current Protection	Present		
Reverse Polarity Protection	Present		
Physical Characteristic			
Enclosure	IP-30		
Dimension (W x D x H)	260 (W) x 79.3 (D) x 222 (H) mm		
Weight (g)	2750 g		
Environmental			
Storage Temperature	-40 to 85°C (-40 to 185°F)		
Operating Temperature	-40 to 75°C (-40 to 167°F)		
Operating Humidity	5% to 95% Non-condensing		
Regulatory approvals			
EMC			
	CE EMC (EN 55024, EN 55032), FCC Part 15 B, EN 50121-3-2(EN 50155)		
EMI	CE EMC (EN 55024, EN 55032), FCC Part 15 B, EN 50121-3-2(EN 50155) EN 55032, CISPR32, EN 61000-3-2, EN 61000-3-3, FCC Part 15 B class A		
EMI	EN 55032, CISPR32, EN 61000-3-2, EN 61000-3-3, FCC Part 15 B class A		
EMI	EN 55032, CISPR32, EN 61000-3-2, EN 61000-3-3, FCC Part 15 B class A EN 55024 (IEC/EN 61000-4-2 (ESD), IEC/EN 61000-4-3 (RS), IEC/EN 61000-4-4 (EFT),		
EMI EMS	EN 55032, CISPR32, EN 61000-3-2, EN 61000-3-3, FCC Part 15 B class A EN 55024 (IEC/EN 61000-4-2 (ESD), IEC/EN 61000-4-3 (RS), IEC/EN 61000-4-4 (EFT), IEC/EN 61000-4-5 (Surge), IEC/EN 61000-4-6 (CS), IEC/EN 61000-4-8(PFMF), IEC/EN 61000-4-11 (DIP))		
EMI EMS Shock	EN 55032, CISPR32, EN 61000-3-2, EN 61000-3-3, FCC Part 15 B class A EN 55024 (IEC/EN 61000-4-2 (ESD), IEC/EN 61000-4-3 (RS), IEC/EN 61000-4-4 (EFT), IEC/EN 61000-4-5 (Surge), IEC/EN 61000-4-6 (CS), IEC/EN 61000-4-8(PFMF), IEC/EN 61000-4-11 (DIP)) IEC60068-2-27		

 $[{]m *NOTE:}$ This function is available by request only.

Safety	EN60950-1
Other	EN 50155
MTBF	261,361 hrs
Warranty	5 years

Ordering Information



Code Definition	10/100Base-T(X) P.S.E. Port Number	Additional Port Number	Additional Port Type	Bypass Function
Option	- 8: 8 ports	- 2: 2 ports	- GT: 10/100/1000Base-T(X) port	- BP1: 1xbypass function included

Available Model	Model Name	Description
	TPS-3082GT-M12X-BP1-MV	EN50155 10-port managed PoE Ethernet switch with 8x10/100Base-T(X) P.S.E. and 2x10/100/1000Base-T(X), M12 connector and 1xbypass included, 110VDC power input

Packing List

- TPS-3082GT-M12X-BP1-MV x 1
- ORing Tool CD x 1
- Quick Installation Guide x 1

Optional Accessories

- Open-Vision M500: Powerful Network Management Windows Utility Suit, 500 IP devices
- M12C: M12 cable accessories